

# IMPAC Infrared Thermometers

Stationary good value infrared sensor for non-contact temperature measurement of non-metallic surfaces or painted, coated or anodized metals.

IN 2000 • IN 3000

 $\epsilon$ 

IN 2000: Digital infrared sensor with 4-20 mA analog output and interface output for PC connection with USB

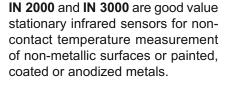
IN 3000: Analog infrared sensor with 3 different outputs: 10 mV/°C, thermocouple type K or J

 Built-in air purge unit to keep clean the lens in dusty environments

Easy installation and connecting

 Stainless steel housing with PG 11 thread for easy mounting

- Very small housing dimensions, suited for use in confined spaces
- Up to 70°C operating temperature without cooling



The small housing dimensions enable the integration of the instruments in compact production machines; the solid and robust design of the instrument guarantees reliability even in rough industrial environments. With the built-in air purge the lens can be protected from contamination with dust and moisture. This enables the instrument to be adapted to various measuring tasks.

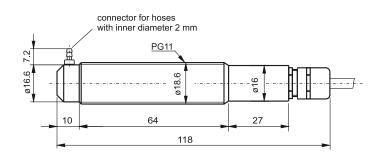
The **IN 3000** is an analog measuring device that provides 3 different outputs.

The **IN 2000** is a digital pyrometer equipped with a interface output for connection to an USB adapter. This enables the adjustment of all pyrometer parameters via PC.

## Typical applications are measurements of:

- Plastics
- Ceramic
- Textile
- Paper
- Asphalt
- Liquids
- Rubber
- FoodPainted metals
- PaintGlass
- Coated metals
- Wood
- Anodized
- Varnish
- · Anodized metals

**Dimensions:** 

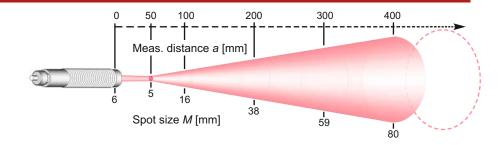


	IN 2000	IN 3000				
Temperatur range(s):	-32 to 900 °C	0 to 120°C / 0 to 300°C / 100 to 500°C				
Sub range:	Any range adjustable within the temperature range,	-				
	minimum span 51°C					
Spectral range:	8 to 14 μm					
Internal signal processing:	Digital	Analog				
Power supply:	15 to 30 V DC	18 to 30 V DC				
Output:	Analog output 4 to 20 mA,	10 mV/°C or				
	digital output for connecting a USB adapter	thermocouple type J or K				
Load:	max. 375 Ω at 15 V up to max. 1125 Ω at 30 V	min. 50 kΩ				
Resolution:	0.1°C on interface,					
	< 0.025% of temp. range at the analog output					
Emissivity ε:	10.0 to 100.0% (adjustable via interface)	95% (fixed)				
Transmissionsgrad τ:	10.0 to 100.0% (adjustable via interface)	-				
Exposure time t <sub>90</sub> :	95 ms (adjustable to 0.5 up to 120 s)	300 ms				
Interface parameters:	Temp. display in °C or °F, emissivity ε, exposure	-				
	time t <sub>90</sub> , settings of the max. / minimum value stor-					
	age, temperatur sub range, ambient temperature					
	compensation, adresse, baud rate					
Maximum / minimum value	Clear times t <sub>clear</sub> = OFF; 0.1 up to 25 s	-				
storage:	or automatically with the next measuring object					
Uncertainty:	1% of measured value + 1°C <sup>1)</sup> (ε=1, T <sub>amb.</sub> =1540°C)	1.5% of temperature range or 2.5°C <sup>2)</sup>				
	1.4% of measured value + 1°C $^{1)}$ ( $\epsilon$ =1, $T_{amb}$ =015 or 4070°C)					
Repatability:	< 0.3% of measured value (ε=1)	1% of measured value or 1°C <sup>2)</sup>				
Noise (NETD, σ=1):	$< 0.2^{\circ}\text{C}$ ( $\epsilon$ =1, $t_{90}$ =min, $T_{amb.}$ =23°C)	< 0.2°C				
Ambient temperature:	0 to 70°C					
Storage temperature:	-20 to 70°C					
Relative humidity:	No condensing conditions					
Housing:	Stainless steel					
Weight:	150 g					
Mounting position:	Any					
Connection cable:	2 m	1 m				
Air purge unit:	For connecting hose with 2 mm inner diameter					
Protection class:	IP65 (DIN 40050)					
CE label:	According to EU directives about electromagnetic immunity					

<sup>1)</sup> The instrument must be at a constant ambient temperature for a minimum of 15 minutes and has to be connected to the power supply. 2) the larger value is valid

### **Optics**

The optics is fixed to a distance of 50 mm, i.e. at this distance the optic achieves its smallest spot size in relation to the measuring distance. The spot size will enlarged in any other distance (shorter or longer). Please note that the measuring object must be at least as big as the spot size.



#### Reference numbers

	IN 2000	IN 3000			3 8
Output:	4 to 20 mA	10 mV / °C	Type J	Type K	3 8
0 to 120°C	_	3 885 710 (0 to 1.2 V)	3 885 720	3 885 730	3 8
0 to 300°C	_	3 885 750 (0 to 3 V)	3 885 760	3 885 770	3 8
100 to 500°C	_	3 885 810 (1 to 5 V)	3 885 820	3 885 830	3 8
-32 to 900°C	3 885 200	-	_	_	3 8

 3 890 600
 Power supply 24 V DC

 3 826 650
 USB adapter

 3 837 180
 Cooled enclosure

 3 835 250
 90° mirror

 3 834 250
 Mounting angle, fixed

 3 834 260
 Mounting angle, adjustable

#### LumaSense Technologies Europe, Middle East, Africa

#### **Americas and Australia**

Sales & Service 3301 Leonard Court Santa Clara, CA 95054

Tel.: +1 408 727-1600 Fax: +1 408 727-1677 info@lumasenseinc.com Sales & Service D-60326 Frankfurt, Germany Kleyerstr. 90

Tel.: +49 69 97373-0 Fax: +49 69 97373-167



ASRAS CO.,LTD. 1694, 1694/1 Prachasongkhro Road, Dindaeng, Dindaeng, Bangkok 10400 Tel. 02-692-3980, Fax. 02-692-3978 E-mail: sales@asras.com www.asras.com; www.asras.co.th